# West Bank and Gaza

Region: Middle East and North Africa Income Group: Lower Middle Income

Source for region and income groupings: World Bank 2018

**National Education Profile** 2018 Update

### **OVERVIEW**

FIG 1. EDUCATION SYSTEM School Entrance Age: #N/A **Duration and Official Ages for School Cycle:** #N/A #N/A #N/A Academic Calendar: #VALUE! #VALUE! Data source: UNESCO Institute for Statistics

FIG 2. NUMBER OF PUPILS BY SCHOOL LEVEL (IN 1000S)

FIG 3. EDUCATIONAL ATTAINMENT, YOUTH **AGES 15-24** 

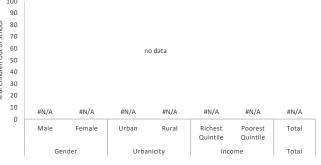
no data

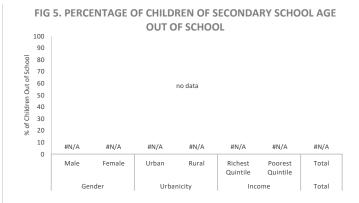
### **SCHOOL PARTICIPATION AND EFFICIENCY**

The percentage of out of school children in a country shows what proportion of children are not currently participating in the education system and who are, therefore, missing out on the benefits of school.



FIG 4. PERCENTAGE OF CHILDREN OF PRIMARY SCHOOL AGE OUT






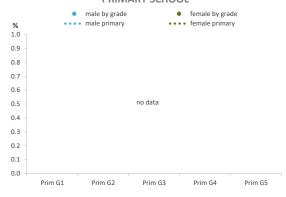


Figures 6 and 7 look at indicators of participation, completion, and progression in the education system. Figure 6 displays gross indicators (which include under- and over-age students) and net indicators (which include only on-time students of official school age) for student intake, participation, and flows. Figure 7 displays the repetition rate in primary education, showing the specific grades in which students are more likely to repeat.

FIG 6. STUDENT INTAKE AND FLOW FROM PRIMARY TO SECONDARY SCHOOLS



# FIG 7. STUDENT REPETITION BY GRADE AND LEVEL IN PRIMARY SCHOOL

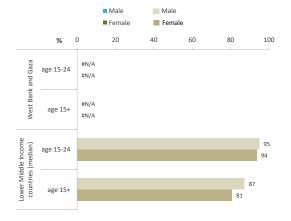


Data source: EPDC calculation based on UIS data (see Data Table for year)

### **LEARNING**

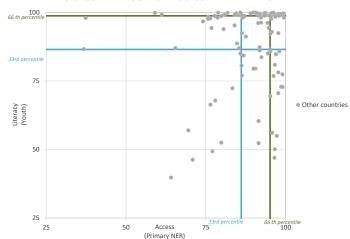
This section provides information on indicators of learning, which lend insight into the quality of educational provision. In this profile, learning is measured through literacy rates, which are important because literacy is a foundational skill needed to attain higher levels of learning, and national performance on learning assessments.

FIG 9. LITERACY RATE AMONG YOUTH AND ADULT POPULATION



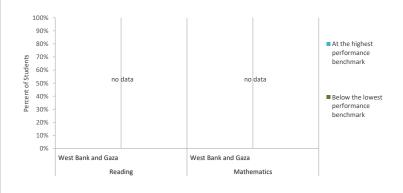
Data source: UNESCO Institute for Statistics (UIS) (see Data Table for year)

FIG 8. COMPARISON OF ACCESS AND LITERACY



Data source: UNESCO Institute for Statistics (UIS) (see Data Table for year)

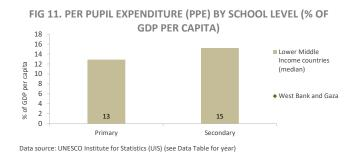
FIG 10. PERFORMANCE ON LEARNING ASSESSMENTS

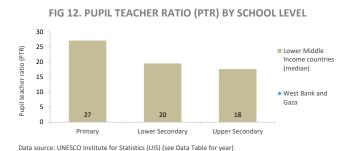




Making sense of data to improve education for development

Figures 11 and 12 compare West Bank and Gaza's per pupil expenditure (PPE) and pupil teacher ratio (PTR), where data is available, to those of other lower middle income countries. PPE indicates a country's commitment to education at each school level. PTR is a proxy learning quality and resource availability indicator.





#### **DATA TABLE**

In this table, the values of different education indicators for West Bank and Gaza are compared to all countries, to Middle East & North Africa, and to low and middle income countries. The percentile rank that is given indicates West Bank and Gaza's standing relative to these country groups. A higher percentile rank indicates better relative performance than a lower percentile rank. Percentile rankings above 66% are considered high and colored in green, rankings between 33% and 66% are considered average and colored in yellow, and rankings below 33% are considered low and colored in

KEY  needs improvement			REL	NTILE ATIVE 1 Middle		
INDICATOR	VALUE	YEAR	All Countries	East & North Africa	Middle Income‡	DATA SOURCE
Literacy rate, 15+, Female				AITICA		
Literacy rate, 15+, Male						
Literacy rate, 15-24, Female						
Literacy rate, 15-24, Male						
Gross intake rate, Primary, Female						
Gross intake rate, Primary, Male						
Net intake rate, Primary, Female						
Net intake rate, Primary, Male						
Gross enrollment rate, Primary, Female						
Gross enrollment rate, Primary, Male						
Gross enrollment rate, Lower Secondary, Female						
Gross enrollment rate, Lower Secondary, Male						
Gross enrollment rate, Upper Secondary, Female						
Gross enrollment rate, Upper Secondary, Male						
Net enrollment rate, Primary, Female						
Net enrollment rate, Primary, Male						
Net enrollment rate, Secondary, Female						
Net enrollment rate, Secondary, Male						
Repetition rate, Primary, Female <sup>y</sup>						
Repetition rate, Primary, Male <sup>v</sup>						
Dropout rate, Primary, Female <sup>v</sup>						
Dropout rate, Primary, Male <sup>v</sup>						
Survival rate, to Prim G5, Female						
Survival rate, to Prim G5, Male						
Completion rate, Primary, Female						
Completion rate, Primary, Male Transition rate, to Secondary, Female						
Transition rate, to Secondary, Pennale  Transition rate, to Secondary, Male						
Pupil teacher ratio, Primary <sup>y</sup>						
Pupil teacher ratio, Filmary  Pupil teacher ratio, Lower Secondary						
Pupil teacher ratio, Lower Secondary						
Public education expenditure per pupil (% of GDP per capita), F	Primary					
Public education expenditure per pupil (% of GDP per capita), S						
Percentage of children out of school, Primary, Poorest Quintile						
Percentage of children out of school, Secondary, Poorest Quint						
Percentage of children out of school, Primary, Richest Quintile						
Percentage of children out of school, Secondary, Richest Quint						
Percentage of children out of school, Primary, Urban <sup>y</sup>						
Percentage of children out of school, Secondary, Urban <sup>y</sup>						
Percentage of children out of school, Primary, Rural <sup>y</sup>						
Percentage of children out of school, Secondary, Rural <sup>y</sup>						
Percentage of children out of school, Primary, Male <sup>y</sup>						
Percentage of children out of school, Secondary, Male <sup>y</sup>						
Percentage of children out of school, Primary, Female <sup>y</sup>						
Percentage of children out of school, Secondary, Female <sup>y</sup>						
Percentage of children out of school, Primary, Total <sup>y</sup>						
Percentage of children out of school, Secondary, Total <sup>y</sup>						
‡ Includes World Bank classified low and middle income countries Y Lower data values indicate better performance on these indicators	s					* EPDC calculation based on UIS data



**EDUCATION POLICY AND DATA CENTER** Making sense of data to improve education for development

#### **GLOSSARY**

#### **INDICATORS AND DEFINITIONS**

Dropout Rate	Proportion of pupils from a cohort enrolled in a given grade at a given year who are no longer enrolled in the following school	
Educational Attainment	year.  The highest level of education an individual has achieved.	
Gross Enrollment Rate (GER)	Total enrollment in a specific level of education, regardless of age, expressed as a percentage of the official school-age population corresponding to the same level of education in a given school-year. Often higher than 100% because of repetition and overage students.	
Gross Intake Ratio (GIR)	Total number of new entrants in the first grade of primary education, regardless of age, expressed as a percentage of the population at the official primary school-entrance age.	
Literacy Rate	The ability to read and write with understanding a simple statement related to one's daily life. Literacy often involves a continuum of reading and writing skills.	
Net Enrollment Rate (NER)	Enrollment of the official age-group for a given level of education expressed as a percentage of the corresponding population.	
Net Intake Rate (NIR)	New entrants in the first grade of primary education who are of the official primary school entrance age, expressed as a percentage of the population of the same age.	
Percentage of Children Out of School	Proportion of children of a given age group who are not currently enrolled in any schooling.	
Public Education Expenditure per Pupil (PPE)	Total number of pupils/Total education budget.	
Pupil Teacher Ratio (PTR)	Average nationally of: Total number of pupils/Total number of teachers. Rates may vary significantly throughout the country.	
Repetition Rate	Proportion of pupils from a cohort enrolled in a given grade at a given school-year who study in the same grade in the following school-year.	
Survival Rate	Percentage of a cohort of pupils enrolled in the first grade level or cycle of education in a given school year who are expected to survive through a certain grade regardless of repetition.	
Transition Rate	The number of pupils admitted to the first grade of a higher level of education in a given year, expressed as a percentage of the number of pupils enrolled in the last grade of the lower level of education in the previous year.	
Both	Measures using "Both" in their title combine male and female rates.	
Poorest Quintile	Proportion of pupils who belong to the bottom 20% of a country's population, based on household wealth measured by an index of household assets.	
Richest Quintile	Proportion of pupils who belong to the top 20% of a country's population, based on household wealth measured by an index of household assets.	
DATA SOURCES AND LEARNING ASSESSMENTS		
Demographic and Health Survey (DHS)	Nationally-representative household surveys that provide data for a wide range of indicators in the areas of population, health, and nutrition. They have large sample sizes (between 3,000 to 50,000 households) and are typically conducted about every 5 years in developing countries. It is funded by USAID and implemented by ICF International.	
Multiple Indicator Cluster Survey (MICS)	Household surveys that produce internationally comparable estimates of a range of indicators in the areas of health, education, child protection and HIV/AIDS. It is developed by UNICEF to provide statistically rigorous data on the situation	
,	of children and women. Since the mid-1990s, there has been 4 rounds of the MICS survey, with the latest in 2009-2011.	
UNESCO Institute for Statistics (UIS)		
	of children and women. Since the mid-1990s, there has been 4 rounds of the MICS survey, with the latest in 2009-2011.  Statistical office of UNESCO and the primary UN depository for cross-nationally comparable statistics on education, science and technology, culture, and communication covering more than 200 countries and territories. It was established in 1999 and collects	
UNESCO Institute for Statistics (UIS)  Analysis Programme of the CONFEMEN Education Systems	of children and women. Since the mid-1990s, there has been 4 rounds of the MICS survey, with the latest in 2009-2011.  Statistical office of UNESCO and the primary UN depository for cross-nationally comparable statistics on education, science and technology, culture, and communication covering more than 200 countries and territories. It was established in 1999 and collects data directly from the national statistics agencies of its members.  PASEC has been administered in 13 countries in Francophone West Africa. PASEC is designed to assess student abilities in mathematics and reading French. The program is managed by CONFEMEN (La Conférence des Ministres de l'Education des pays ayant le français en partage) and has been in place since 1993. It is typically administered to students in 2nd and 5th grades.  The PIRLS reading assessment, which is carried out by the International Association for the Evaluation of Educational Achievement (IEA) is an assessment of reading comprehension skills. In most countries, PIRLS is administered in school to children in the 4th grade of formal school, every five years since 2001. In a small number of countries, it may be administered at a	
UNESCO Institute for Statistics (UIS)  Analysis Programme of the CONFEMEN Education Systems (PASEC)*	of children and women. Since the mid-1990s, there has been 4 rounds of the MICS survey, with the latest in 2009-2011.  Statistical office of UNESCO and the primary UN depository for cross-nationally comparable statistics on education, science and technology, culture, and communication covering more than 200 countries and territories. It was established in 1999 and collects data directly from the national statistics agencies of its members.  PASEC has been administered in 13 countries in Francophone West Africa. PASEC is designed to assess student abilities in mathematics and reading French. The program is managed by CONFEMEN (La Conférence des Ministres de l'Education des pays ayant le français en partage) and has been in place since 1993. It is typically administered to students in 2nd and 5th grades.  The PIRLS reading assessment, which is carried out by the International Association for the Evaluation of Educational Achievement (IEA) is an assessment of reading comprehension skills. In most countries, PIRLS is administered in school to children	
UNESCO Institute for Statistics (UIS)  Analysis Programme of the CONFEMEN Education Systems (PASEC)*  Progress in International Reading Literacy Study (PIRLS)*	of children and women. Since the mid-1990s, there has been 4 rounds of the MICS survey, with the latest in 2009-2011.  Statistical office of UNESCO and the primary UN depository for cross-nationally comparable statistics on education, science and technology, culture, and communication covering more than 200 countries and territories. It was established in 1999 and collects data directly from the national statistics agencies of its members.  PASEC has been administered in 13 countries in Francophone West Africa. PASEC is designed to assess student abilities in mathematics and reading French. The program is managed by CONFEMEN (La Conférence des Ministres de l'Education des pays ayant le français en partage) and has been in place since 1993. It is typically administered to students in 2nd and 5th grades.  The PIRLS reading assessment, which is carried out by the International Association for the Evaluation of Educational Achievement (IEA) is an assessment of reading comprehension skills. In most countries, PIRLS is administered in school to children in the 4th grade of formal school, every five years since 2001. In a small number of countries, it may be administered at a different grade.  The TIMSS math assessment, which is carried out by the International Association for the Evaluation of Educational Achievement (IEA), assesses pupils knowledge and understanding of mathematical concepts. TIMMS has been administered to children in the 4th and 8th grades of formal schools every four years since 1995. In a small number of countries, it may be administered at	
UNESCO Institute for Statistics (UIS)  Analysis Programme of the CONFEMEN Education Systems (PASEC)*  Progress in International Reading Literacy Study (PIRLS)*  Trends in International Mathematics and Science Study (TIMSS)*	of children and women. Since the mid-1990s, there has been 4 rounds of the MICS survey, with the latest in 2009-2011.  Statistical office of UNESCO and the primary UN depository for cross-nationally comparable statistics on education, science and technology, culture, and communication covering more than 200 countries and territories. It was established in 1999 and collects data directly from the national statistics agencies of its members.  PASEC has been administered in 13 countries in Francophone West Africa. PASEC is designed to assess student abilities in mathematics and reading French. The program is managed by CONFEMEN (La Conférence des Ministres de l'Education des pays ayant le français en partage) and has been in place since 1993. It is typically administered to students in 2nd and 5th grades.  The PIRLS reading assessment, which is carried out by the International Association for the Evaluation of Educational Achievement (IEA) is an assessment of reading comprehension skills. In most countries, PIRLS is administered in school to children in the 4th grade of formal school, every five years since 2001. In a small number of countries, it may be administered at a different grade.  The TIMSS math assessment, which is carried out by the International Association for the Evaluation of Educational Achievement (IEA), assesses pupils knowledge and understanding of mathematical concepts. TIMMS has been administered to children in the 4th and 8th grades of formal schools every four years since 1995. In a small number of countries, it may be administered at different grade levels.  The SERCE assessment was administered in 16 countries in Latin America and the Caribbean by the Latin American Laboratory for Assessment of the Quality of Education (LLECE) in 2006. SERCE was administered to children in the 3rd and 6th grades of formal	
UNESCO Institute for Statistics (UIS)  Analysis Programme of the CONFEMEN Education Systems (PASEC)*  Progress in International Reading Literacy Study (PIRLS)*  Trends in International Mathematics and Science Study (TIMSS)*  Second Regional Comparative and Explanatory Study (SERCE)*  Southern and Eastern Africa Consortium for Monitoring	of children and women. Since the mid-1990s, there has been 4 rounds of the MICS survey, with the latest in 2009-2011.  Statistical office of UNESCO and the primary UN depository for cross-nationally comparable statistics on education, science and technology, culture, and communication covering more than 200 countries and territories. It was established in 1999 and collects data directly from the national statistics agencies of its members.  PASEC has been administered in 13 countries in Francophone West Africa. PASEC is designed to assess student abilities in mathematics and reading French. The program is managed by CONFEMEN (La Conférence des Ministres de l'Education des pays ayant le français en partage) and has been in place since 1993. It is typically administered to students in 2nd and 5th grades.  The PIRLS reading assessment, which is carried out by the International Association for the Evaluation of Educational Achievement (IEA) is an assessment of reading comprehension skills. In most countries, PIRLS is administered in school to children in the 4th grade of formal school, every five years since 2001. In a small number of countries, it may be administered at a different grade.  The TIMSS math assessment, which is carried out by the International Association for the Evaluation of Educational Achievement (IEA), assesses pupils knowledge and understanding of mathematical concepts. TIMMS has been administered to children in the 4th and 8th grades of formal schools every four years since 1995. In a small number of countries, it may be administered at different grade levels.  The SERCE assessment was administered in 16 countries in Latin America and the Caribbean by the Latin American Laboratory for Assessment of the Quality of Education (LLECE) in 2006. SERCE was administered to children in the 3rd and 6th grades of formal school. It measures student ability in the areas of reading, mathematics, and science.  The SACMEQ assessment is designed to assess student abilities in mathematics and reading English. S	
UNESCO Institute for Statistics (UIS)  Analysis Programme of the CONFEMEN Education Systems (PASEC)*  Progress in International Reading Literacy Study (PIRLS)*  Trends in International Mathematics and Science Study (TIMSS)*  Second Regional Comparative and Explanatory Study (SERCE)*  Southern and Eastern Africa Consortium for Monitoring Educational Quality (SACMEQ)*	of children and women. Since the mid-1990s, there has been 4 rounds of the MICS survey, with the latest in 2009-2011.  Statistical office of UNESCO and the primary UN depository for cross-nationally comparable statistics on education, science and technology, culture, and communication covering more than 200 countries and territories. It was established in 1999 and collects data directly from the national statistics agencies of its members.  PASEC has been administered in 13 countries in Francophone West Africa. PASEC is designed to assess student abilities in mathematics and reading French. The program is managed by CONFEMEN (La Conférence des Ministres de l'Education des pays ayant le français en partage) and has been in place since 1993. It is typically administered to students in 2nd and 5th grades.  The PIRLS reading assessment, which is carried out by the International Association for the Evaluation of Educational Achievement (IEA) is an assessment of reading comprehension skills. In most countries, It may be administered at a different grade.  The TIMSS math assessment, which is carried out by the International Association for the Evaluation of Educational Achievement (IEA), assesses pupils knowledge and understanding of mathematical concepts. TIMMS has been administered to children in the 4th and 8th grades of formal schools every four years since 1995. In a small number of countries, it may be administered at different grade levels.  The SERCE assessment was administered in 16 countries in Latin America and the Caribbean by the Latin American Laboratory for Assessment of the Quality of Education (LLECE) in 2006. SERCE was administered to children in the 3rd and 6th grades of formal school. It measures student ability in the areas of reading, mathematics, and science.  The SACMEQ assessment is designed to assess student abilities in mathematics and reading English. SACMEQ reading and math assessments have been carried out in countries in Anglophone East Africa in 1995, 2000, and 2007. SACMEQ is administe	

<sup>\*</sup> Learn more about assessment data and what competencies correspond with performance benchmarks at www.epdc.org/data-about-epdc-data/about-epdc-learning-outcomes-data

